


Just *enjoy* life!









Economy – purist and patently good

Folding arm awning for patios and balconies




Functional and reliable

– the front profile brackets

Shapely yet robust

– the arm brackets





Well designed

- Width 1 unit max. 600 cm, drop max. 300 cm
- Supplied as standard with classic valance
- Crank operation
- Options: Electric motor, radio motor/radio remote control, automatic weather sensor, LED lighting, radiant heater, support legs

Open type

On the basic Economy type, the awning fabric roller is exposed ("open").

Round end caps at the sides create a harmonious impression.



The protective cover protects the awning against the effects of the weather when it is retracted.



Quality and youthful design at a budget price:

The Economy awning is the perfect solution for anyone looking for a highquality, well-designed sunshade. The folding arm awning offers a convincing combination of top Lewens quality, proven back bar technology, easy operation and a host of optional features.



LED lighting

Equipped with a radio receiver, suitable mood lighting for any situation can be created by remote control or via the home automation system.



Options

Want extra features for added convenience?

Then you can equip your awning with an electric motor and wall switch along can also be integrated into a home automation system.




Radio controllers

create the prerequisites for integrating all patio functions into the home



Automatic weather sensor

automatic, weather-dependent control of awnings – even when



Infrared radiant heaters

create a cosy atmosphere and pleasant warmth under awnings and glass roofs,

Economy

Equipment and technical features







Manufactured and assembled in Germany



TÜV-tested safety



Quality and technology CE-compliant

Туре	Оре	en	Rain Cover
Back bar awning – standard dimensions, retracted (H x D)	approx. 182 x 197 m	m appr	ox. 245 x 248 mm
Unit widths (max.)			
1 unit (single panel)	600 c	m	600 cm
Overall width	= unit wid	th	= unit width +7 cm
Supporting shell (in the centre of the awning)	from 551 c	m	from 551 cm
Drops			
Arm lengths 150 / 200 / 250 / 300 cm			
Special arm lengths			
Drive			
Crank drive			
Electric motor (for wall switch)			
Radio motor			
Frame colours			
White RAL 9016			
Natural silver (E6/EV 1 anodized, small components RAL 9006)			
Additional RAL, special colours and effect finishes			
Awning fabrics from the LEWENS collection			
Branded acrylic (spun-dyed, ultra fade resistant)			
Branded polyester/recycled polyester (spun-dyed, ultra fade	e resistant)		
Orchestra MAX (branded acrylic, water repellent)			
Tenara quality sewing yarn			
Ultrasonic seam welding	l		
Valance			
with valance			-
Options			
ı Electric motor			
2 Radio motor + radio remote control			
3 Automatic weather sensor (sun, wind, rain)			
4 Lighting: LED spot bar			
5 Radiant heater (with 4 only wall attachment)			
6 Support legs			
Attachment			
Wall			
Ceiling/rafters			_

	Standard	\square Option	 not available
--	----------	------------------	-----------------------------------

Possible dimensions and restrictions along with the complete range of electronic accessories can be found in the technical data in the current Lewens price list.

Your stockist will be happy to advise you:



